

HAPERT INDIGO THE STURDIEST TRANSPORTER











BRING IT ON.

Confidence

Has to be earned, By being the strongest, By doing what you believe in, right from the very start.

You need confidence to build for the future, to close old chapters and start new ones.

Trust brings you together. It's what you have in each other, in your friendship and what you pass on to the next generation.

We are HAPERT.

We've been building trust since 1966.
With skilful hands, and a passion for the business,
An innovative approach, with a view to tomorrow.

Our trailers are built to get every job done.

Whatever the challenge, confidence gives you the power to handle anything.

BRING IT ON!

Curious about our corporate video? Then scan the QR code.



TILTING TRANSPORTERS.

Indigo HT-2 Indigo HT-3





MACHINETRANSPORTERS.

Indigo LF-2 Indigo LF-3





CAR TRANSPORTERS.

Indigo HF-2

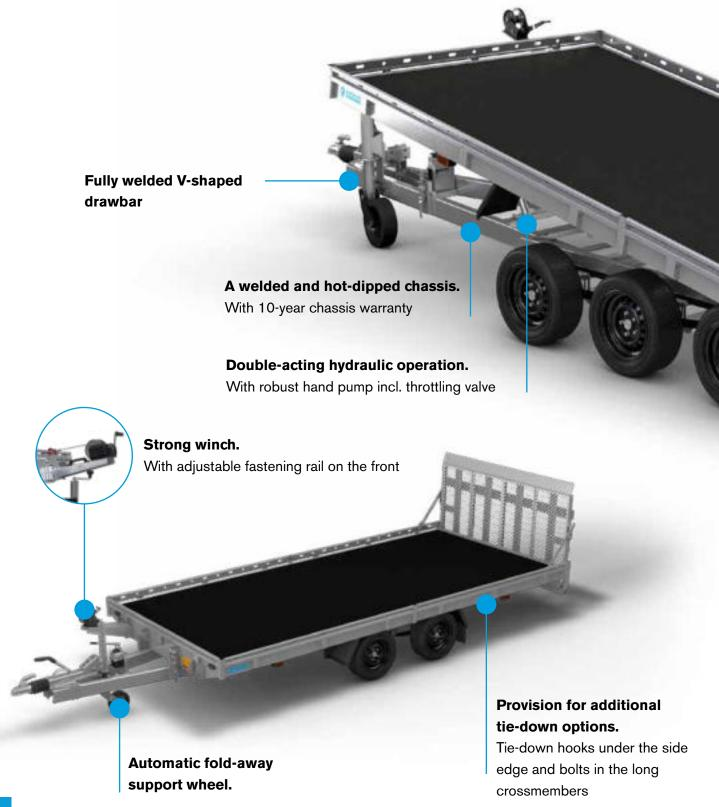




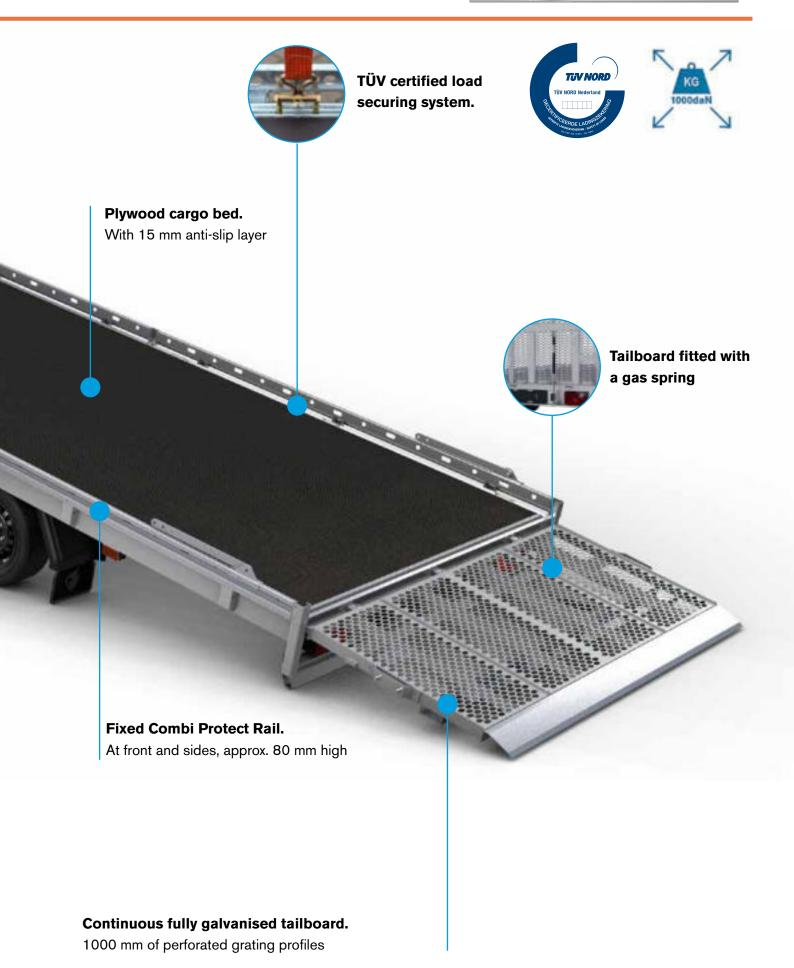




SURPRISING
STANDARD WITH...










EXTRA OPTIONS FOR YOUR POWERHOUSE...

- Aluminium panels. 30 cm high instead of railing
- Wire-mesh rack on the aluminium panels. 70 cm high, removable (2x side and front)
- 3 Front rack on the aluminium panels. 70 cm high
- 4 Canopy 180/210 cm high. Only available in conjunction with aluminium panels
- 5 Aluminium profile floor. 15 mm instead of plywood floor
- 6 Spare wheel. Mounted under the trailer or in front if a front rack is mounted.
- Rear light protection
- 8 Wheel chock model Combi Protect Rail. Optional with 2x sliding chocks, for model with railing.
- Shock absorbers mounted on the axles
- 10 **LED lighting.** All around.





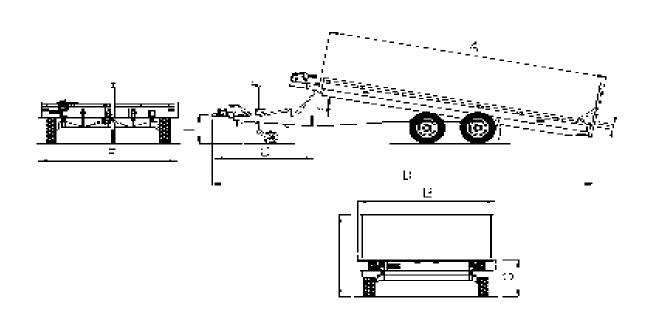
Technical Data

INDIGO HT-2 & HT-3		405x201	455x201 parabolic suspension	505x201 parabolic suspension	505x221 parabolic suspension
Maximum Gross Weight Empty weight Loading capacity Weight classes 3000 kg empty weight: Weight classes 3500 kg empty weight: 2 loading skids in aluminium 250 cm long Aluminium dropsides 30 cm High Wire rack removable 75 cm High Aluminium profile floor Interiour length Interiour width Length drawbar Total length Total width Total height (including loading ramp) Height of the loading floor Height of coupling Height of binding rail Drive-angle (with loading ramp 100 cm) Tyre size number of fixing points integrated in the side number of recesses for rope hook to bolt	[A] [B] [C] [E] [F] [G] [H] [J]	2700 778 1922 + 8 + 42 - 6 + 49 + 109 + 7 405 201 147 565 208 161 67 44 8 13° 195/50R13C 8 22	3500 977 2523 - + 2 + 61 + 120 + 9 455 201 150 618 208 156 63 45 8 11,5° 195/50R13C 8 20	3500 1040 2460 - - + 2 + 68 + 128 + 12 505 201 150 668 208 156 63 45 8 9° 195/50R13C 12	3500 1086 2414 - - 6 + 70 + 130 + 13 505 221 150 668 228 156 63 45 8 9° 195/50R13C 12

505x201 505x221 parabolic parabolic suspension 3 AXLES suspension 3 AXLES

odoponoion o 71X220	odoponoion o 7 ixeze
3500	3500
1172	1218
2328	2282
+ 2	- 6
+ 68	+ 70
+ 128	+ 130
+ 12	+ 13
505	505
201	221
150	150
668	668
208	228
156	156
63	63
45	45
8	8
10,5°	10,5°
195/50R13C	195/50R13C
12	12
20	20

Options / weights Height tailramp from side to side Front rack 70 cm high Spare wheel assembled	100 cm 18 kg 20 kg
High cover 180 cm high	
Dimensions trailer 405x201:	158 kg
Dimensions trailer 455x201:	178 kg
Dimensions trailer 505x201:	198 kg
Dimensions trailer 505x221:	218 kg
High cover 210 cm high Dimensions trailer 405x201: Dimensions trailer 455x201: Dimensions trailer 505x201: Dimensions trailer 505x221:	178 kg 198 kg 218 kg 238 kg









SURPRISING STANDARD WITH...

Robust tailboard. 120 cm A welded and hot-dipped chassis. With 10-year chassis warranty







EXTRA OPTIONS FOR YOUR POWERHOUSE...

- 1 Parabolic suspension 3500 kg version
- 2 Aluminium profile floor 15 mm instead of plywood floor
- 3 Excavator bucket support
- 4 Spare wheel 195/50R13 (c) mounted under excavator bucket support (incl. excavator bucket support)
- 5 Winch + winch support mounted at the front
- 6 Reinforced tailboard. 150 cm high with handles
- **Shock absorbers mounted on the axles** (standard with parabolic suspension)
- 8 LED lighting
- 2 loading skids approx. 200 cm long, incl. gas springs instead of continuous tailboard
- Rear light cover

























Technical Data

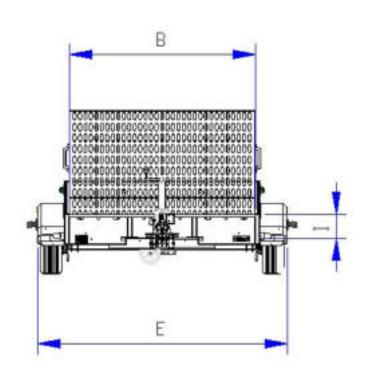
INDIGO LF-2		305x139	305x159	355x169
Total weight (kg)		3000	3000	3000
Empty weight kg)		700 *	740	764
Payload (kg)		2300	2260	2236
Weight class 3500 kg unloaded weight		+ 20	+ 22	+23
Parabolic suspension including shock absorbers 3500 kg		+ 78	+ 82	+ 84
Aluminum profile floor		+ 3	+ 4	+ 6
Without full-length tailgate		- 85	- 104	- 110
2 access ramps 195 cm high in place of the tailgate		+ 35	+ 18	+ 11
Length of box inside (cm)	[A]	304	304	354
Inner box width (cm)	[B]	139	159	169
Drawbar length (cm)	[C]	156	156	156
Total length (cm)	[D]	489	489	539
Total width (cm)	[E]	198	218	228
Total height (cm)	[F]	145	145	145
Loading platform height (cm)	[G]	34	34	34
Flat loading height (with parabolic springs)	[G]	41,5	41,5	41,5
Coupling height (cm)	[H]	42,5	42,5	42,5
Sidewall height	[1]	19,5	19,5	19,5
Access angle: tailgate 120/150, access ramps 200		16° / 13° / 10°	16° / 13° / 10°	16° / 13° / 10°
Access angle (with parabolic springs): tailgate 120/150,				
access ramps 200		20° / 16° / 12°	20° / 16° / 12°	20° / 16° / 12°
Tire size		195/50R13C	195/50R13C	195/50R13C
Number of tie-down points		10	10	10

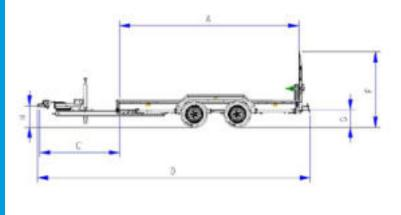
INDIGO LF-3		410x164	410x184	455x179
Total weight (kg)		3500	3500	3500
Empty weight kg)		890	924 *	1086 *
Payload (kg)		2610	2576	2414
Weight class 3500 kg. Unloaded weight		+ 45	+ 48	standard
Parabolic suspension including shock absorbers 3500 kg		+ 114	+ 116	standard
Aluminum profile floor		+ 6	+ 7	+ 7
Without full-length tailgate		- 104	- 116	- 116
2 access ramps 195 cm high in place of the tailgate		+ 18	+ 12	+ 12
Length of box inside (cm)	[A]	404	404	454
Inner box width (cm)	[B]	159	179	179
Drawbar length (cm)	[C]	156	156	156
Total length (cm)	[D]	589	589	639
Total width (cm)	[E]	218	238	238
Total height (cm)	[F]	149	149	149
Loading platform height (cm)	[G]	35	35	n / a
Flat loading height (with parabolic springs)	[G]	41,5	41,5	41,5
Coupling height (with torsion springs)	[H]	42,5	42,5	n/a
Hitch height (with parabolic suspension)	[H]	46	46	46
Sidewall height	[1]	19,5	19,5	19,5
Access angle: tailgate 120/150, access ramps 200		16° / 13° / 10°	16° / 13° / 10°	n / a
Access angle (with parabolic springs): tailgate 120/150,				
access ramps 200		20° / 16° / 12°	20° / 16° / 12°	20° / 16° / 12°
Tire size		195/50R13C	195/50R13C	195/50R13C
Number of tie-down points		10	10	10

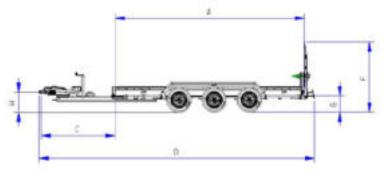
405x159	405x179	455x179
3000	3000	3500
805 *		983 *
2195	2165	2017
	+ 24	standard
+ 82		standard
+ 6	+ 7	+ 7
- 104	- 116	-116
+ 18	+ 12	+ 12
404	404	454
159	179	179
156	156	156
589	589	639
218	238	238
145	145	145
34	34	n/a
41,5	41,5	41,5
42,5	42,5	n/a
19,5	19,5	19,5
16° / 13° / 10°	16° / 13° / 10°	n/a
20° / 16° / 10°	20° / 16° / 12°	20° / 16° / 10°
	195/50R13C	
195/50K13C	195/50R13C	195/50K13C
10	10	10

Options / weights

Support for bucket mini-excavator + 15 kg
Winch and winch-support + 15 kg
Front rack 47cm. High + 11 kg





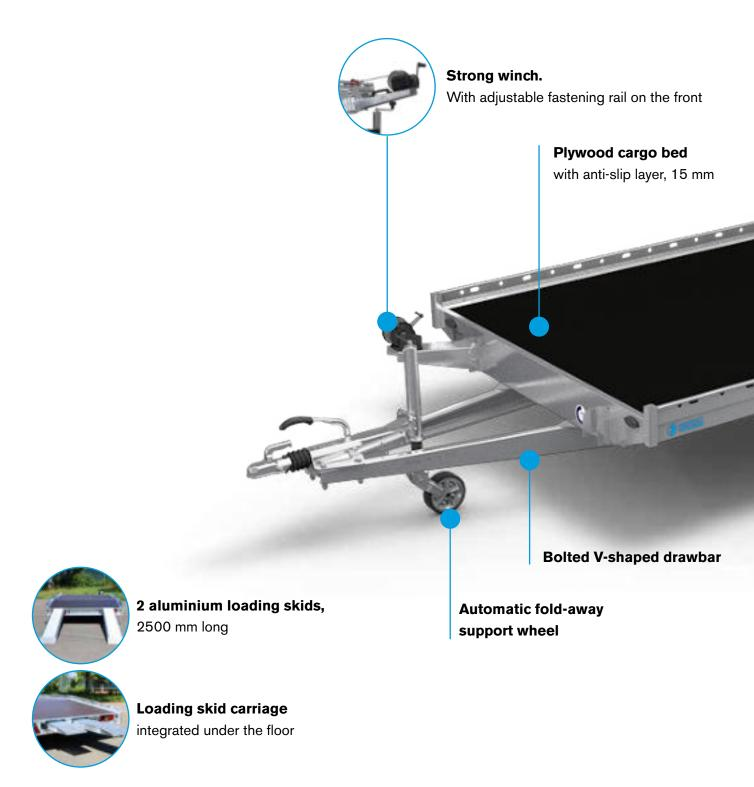








SURPRISING
STANDARD WITH...



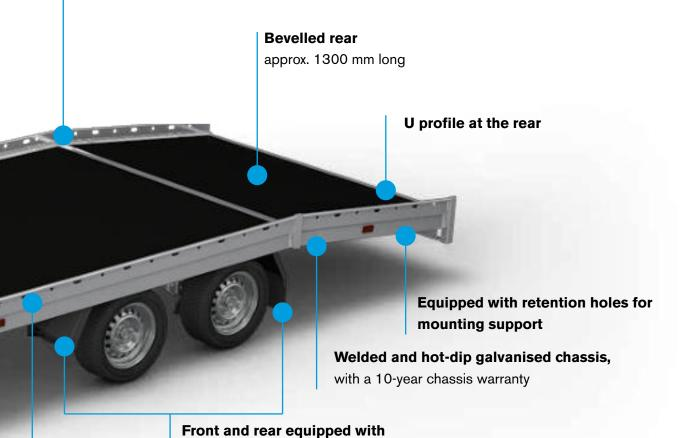




TÜV certified load securing system







reinforced plastic mudguards.

Fixed Combi Protect Rail

at the front and sides, approx. 80 mm high



EXTRA OPTIONS FOR YOUR POWERHOUSE...

- 1 Aluminium profile floor, 15 mm instead of plywood floor
- Two steel tracks fitted with oval, perforated holes without a centre section instead of plywood floor
- Wooden centre section between steel tracks (only possible in conjunction with two steel tracks instead of plywood floor)
- Support (90 adjustable/rotatable + removable crank) mounted, per pair, rear
- Wheel chock model Combi Protect Rail with 2x sliding chocks
- 6 Shock absorbers mounted on the axles (standard with parabolic suspension)
- Adjustable winch (6-way in width) with support instead of standard winch.

Additional options:

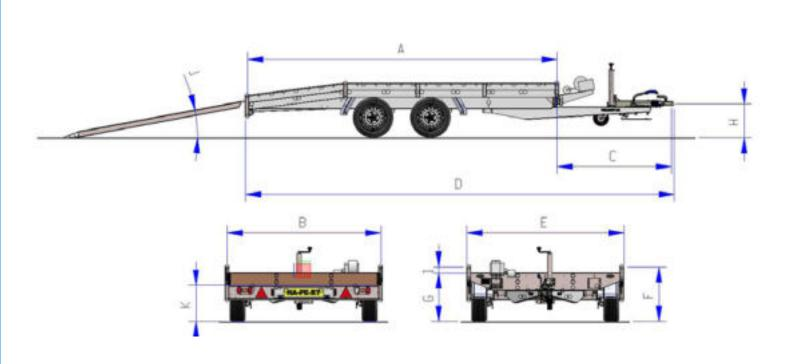
Parabolic suspension, 3500 kg version Without winch or support Without winch





Technical Data

INDIGO HF-2		405x201	455x201	455x201 parabool	505x221 parabool
Maximum Gross Weight Empty weight Loading capacity Weight classes 2000 kg empty weight: Weight classes 3000 kg empty weight: Weight classes 3500 kg empty weight: Version with aluminum floor Interiour length Interiour width Length drawbar Total length Total width Total height Height of the loading floor Height of coupling Height of binding rail Drive-angle Height of the loading floor rear side Tyre size	[A] [B] [C] [D] [E] [F] [G] [H] [J] [K]	2700 682 2018 - 4 + 14 - + 14 405 201 150 561 206 70 62 44 8 11° 47,5 195/50R13	2700 732 1968 - + 14 + 56 + 16 455 201 150 611 206 70 62 44 8 11° 47,5 195/50R13	3500 809 2691 - - - + 16 455 201 150 611 206 70 62 44 8 11° 47,5 195/50R13	3500 904 2596 - - + 18 505 221 153 664 226 70 62 44 8 11° 47,5 195/50R13
Number of fixing points integrated in the side		14	14	14	14



WANT TO MORE? WWW.HAPERT.COM

All the information and illustrations in this brochure are based on the specifications of the trailer that were valid at the time the brochure went to press. The model range, technical specifications and options may be changed without prior notice. Please contact your Hapert dealer for the most up-to-date information. This brochure has been compiled with the greatest possible care and no liability can be accepted for any inaccuracies. We reserve the right to make changes.

